

Chromosome Analysis, Lymph Node

Patient:		
DOB:	Age: 35	Sex: F
Patient Identifier	s:	
Visit Number (FI	N):	



ARUP Test Code: 2002300

Collection Date: 07/21/2022 Received in lab: 07/22/2022 Completion Date: 07/29/2022

Interpretation

Test Performed: Chromosome Analysis Specimen Type: Left Axillary Lymph Node Indication for Testing: R/O Lymphoma

Number of cells counted: 20 Number of cells analyzed: 20 Number of cells karyotyped: 19

ISCN band level: 375 Banding method: G-Banding

RESULT

46,XX[20]

Diagnostic Impression: Evaluation of metaphase cells from this patient revealed a

normal female chromosome complement. There were no abnormal clones detected within the limits of the technology utilized in this study.

This result has been reviewed and approved by

A portion of this analysis was performed at the following location(s):

This test was developed and its performance characteristics determined by ARUP Laboratories. It has not been cleared or approved by the U.S. Food and Drug Administration. This test was performed in a CLIA certified laboratory and is intended for clinical purposes.










Patient:

ARUP Accession: 22-203-400902

Patient: | Date of Birth: | Sex: F | Physician: | Visit Number (FIN):

Slide ID: 0019







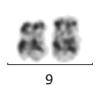




88













89

13









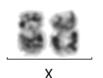


19









Υ

Z







Patient:

ARUP Accession: 22-203-400902